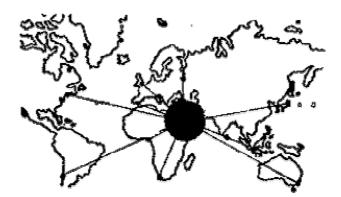


### CONTENTS

Chapter No:	Description	Page No
I	`IBADAH	2
II	TAHARAH	3
- 111	THE CONDUCT OF SALAH	6
IV	THE CONTENTS OF SALAH	10
V	SUNNAH AND NAFILAH OR ADDITIONAL PRAYER	19
VI	SALAH ON SPECIFIC OCCASIONS	21

#### **DIRECTION OF KA'BAH FROM VARIOUS CITIES**



#### CHAPTER I `**IBADAH**

The word 'Ibadah comes from the Arabic "Abd", which means slave or servant. Man is a born subject and servant of Allah. When he turns to Allah with humility and devotion, he performs an act of `Ibadah. `Ibadah is a means purifying man's physical and spiritual life. In Islam, every good deed performed to seek the pleasure of Allah is an act of worship.

The obligatory rituals of `lbadah are prayers (Salah), fasting (Saum), Zakah, pilgrimage (Hajj), and struggling in the ways of Allah (Jehad). These along with Iman are often called the pillars of Islam. Islam is an integral whole. It covers all aspects of man's life. The pillars unite all human activities, spiritual and material, individual and collective.

The obligatory rituals of `Ibadah make "faith" (Iman) to play a practical and effective role in the human life. `Ibadah is therefore something positive. It is the means by which the faithfuls can serve Allah as well as their fellow men.

The Salah, which is the subject of this booklet, is an essential part of 'Ibadah. The Prophet (S.A.W.) is reported to have said: "Salah is the pillar of Islam and whosoever abandons it, demolishes the very pillar of religion".

### CHAPTER II **TAHARAH**

Before a person can say his prayer, he must be clean and pure. The Qur'an says: "Truly Allah loves those who turn to Him and those who care for cleanliness". Cleanliness of mind, of body, and of clothes is called Taharah or purification. It is only in such a condition of purification that a Muslim may perform the Salah.

Purification of the body is attained by partial or total washing with clean water. The partial wash is known as Al-Wudu or the ablution, and the total wash is called Al-Ghusl or the washing (bath) of the whole body.

Al-Wudu 🔽

The process of performing Wudu is as follows:

Mention the name of Allah by saying "Bismilla-Hir-Rahma-Nir-Rah'im" (in the name of Allah, the Beneficent, the Merciful).

لنسبيرانه التخض التزح

Wash both hands up to the wrists together three times, ensuring that every part including between the fingers is wetted by water as shown in figures 1, (a) and (b).




Taking a handful of water into the mouth, rinse the mouth three times as shown in figure 2.



Snuff water contained in the right palm into the nose and then eject the water with the left hand (thrice) - as shown in figures 3 and 4.



Wash the sace, ear to ear, forehead to chin, three times as shown in figures 5, 6 and 7.



Wash the right arm thoroughly from the wrist to the elbow three times. Repeat the same with the left hand - as shown in figures 8 and 9



Run moistened hands over the head from forehead to the back and back to forehead (once) - as in figures 10, 11 and 12.







Run moistened fingers through the ears, the first finger of each hand going across the inside of the corresponding ear, while the thumb runs across the outside (once) - as shown in figure 13.



Wash both feet up to the ankles starting from the right and ensuring that all parts particularly between the toes are wetted - as shown in figure 14. If you had performed complete "Wudu" before putting on your socks or stockings, it is not necessary to remove them when you want to repeat the performance of "Wudu". It is enough to wipe over the stockinged feet with wet hands. This may be

done for a period of one day, (and three days on journey) on the condition that the socks or stockings are never removed.



If they are removed, it is necessary to re-wash the feet for Wudu. The process ends with the recitation of the Kalimatus-Shahadah.

# ٱشْهَلُ أَنْ كَلَالَهُ إِنَّهُ اللَّهُ وَٱشْهَـ لُ أَنَّ عُمَةً لَ اعْدَلُهُ وَرَسُولُهُ

#### ASH-HADU ALLA ILAHA ILLALLAHU WA-ASH-HADU AN-NA MUHAMMADAN 'ABDUHU-WA-RASULUH

A fresh performance of Wudu is necessary if one breaks wind, touches genitals, or becomes sexually excited, or pays a visit to the lavatory, or falls into sleep lying down, or vomits violently, or incurs a flow of blood from an injury, or a flow of impure fluid.

#### Al-Ghusl (The washing or bath)

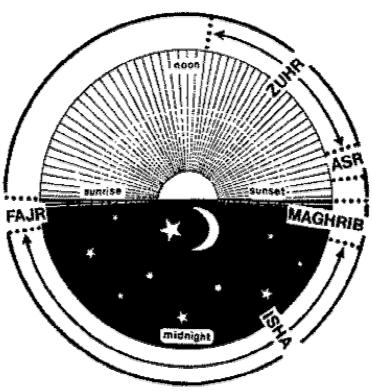
The greater purification, Ghusl, is obligatory when one is defiled as a result of nocturnal emission (or a wet dream), marital intercourse, child birth, or when entering into the fold of Islam.

The procedure is as follows: Begin with the name of Allah as for Wudu. Wash the hands and the affected parts of the body with water to remove any impurity. Perform Wudu as above. Then wash the whole body three times, using clean water for each wash.

# Tayammum (Dry ablution)

On certain occasions, it may become either impossible (eg. when water cannot be found or just enough for drinking is available), or it is dangerous, because of illness, to use water for Wudu or Ghusl. In such situations, Tayammum (dry ablution) is perform ed.

The procedure: Begin with the name of Allah. Strike both palms on sand, or anything containing sand or dust, like a wall or a stone etc. Pass the palms of the hands over the face once. Strike the sand etc., again with the palms. Rub the right hand with the left palm from the wrist to the elbow and similarly for the left hand with the right palm. Finish with the Kalimatus-Shahadah as for Wudu.



**Diagrams showing Timings of Daily Prayers** 

### CHAPTER III THE CONDUCT OF SALAH

In this section, some guide lines for the correct performance of Salah are given. The most important pre-requisite, Wudu (ablution), is explained in the last chapter. Other important condition are:

<u>Time :</u>

Each of the Salah must be offered at or during its proper time. No Salah can be said before its time. There are five obligatory prayers in a day.

Fajr Zuhr	<ul> <li>The Morning Prayer.</li> <li>The early afternoon prayer.</li> </ul>
'Asr	– The late afternoon prayer
Maghrib	- The sun-set prayer.
'Isha	<ul> <li>The night prayer.</li> </ul>

#### Dress :

Before offering your Salah, make sure that you are properly dressed. For men and boys, the dress should be such that it covers their bodies from the navel to the knees at least.

Women are required to cover themselves from head to foot, leaving only the face and hands uncovered. The dress for Salah must be clean and free from all filth. During the monthly period women are free from obligation of Salah.

#### Place :

Wherever a man might be, he can turn towards Allah in Salah and in devotion. The prophet has said, "The (whole of the) earth has been rendered for me a mosque: pure and clean". Preferably Salah is to be offered in jama'at (congregation). Whenever possible, one should pray facing the Ka'bah, Makkah.

#### Fard or Nafilah

Salah is composed of the Fard (obligatory) and the Nafilah (superogatory) prayers.

The Fard Salah are five in a day. Failure to perform any one of them is a blameable sin. The Nafilah includes the Sunnah, which the Prophet (S.A.W.) used to perform regularly before or after each Fard Salah.

#### **Prayers in special circumstances**

When in circumstances where it is not possible to pray, or when on journey, you are permitted to shorten Salah. Such a shortened prayer is known as Salatul-Qasr.

When travelling one may offer two raka'ats in place of four raka'ats in Zuhr, Asr and 'Isha, but there is no change in the two raka'ats of Fajr and three raka'ats of Maghrib Salah. Besides this concession in Fard Salah, one may leave all the additional Sunnah except the two Sunnah raka'ats of Fajr and the Witr of 'Isha prayer. But a section of Muslims do perform Sunnah even when on a journey.

In case the stay at any one place during the journey exceeds a fortnight, complete the Salah, with all the Fard and Sunnah raka'ats must be offered.

If you are sick, you may offer your Salah in a sitting position or lying in bed, by making signs in place of the physical movements.

In journey, in sickness and in other emergencies, one is allowed to offer two separate Salah jointly. Thus Zuhr and 'Asr can be said together in the last part of the period of Zuhr, Maghrib and 'Isha may also be offered similarly towards the end of Maghrib time (when it is almost dark).

#### Adhan (The call to prayer)

To assemble the Muslims for congregational prayer, "Adhan", or the call to prayer is given. The caller (Mu'adh-dhin) stands facing Ka'bah (Qiblah), and raising his hands to his ears calls in a loud voice:



ASH-HADU AN-NA MUHAMMADAR-RASULULAH

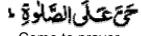
## 

I bear witness that Muhammed (S.A.W.) is the Messenger of Allah. ASH-HADU AN-NA MUHAMMADAR-RASULULAH

### 

I bear witness that Muhammed (S.A.W.) is the Messenger of Allah.

HAYYA 'ALAS SALAH



Come to prayer.

HAYYA 'ALAS SALAH



HAYYA 'ALAL FALAH



Come to your Good.

HAYYA 'ALAL FALAH

ج مُعَدَ الْفَلَاح.

Come to your Good.

ALLAHU AKBAR

### نَبْثُ ٱلْنَبَ<sup>لِ</sup>

Allah is the Greatest.

ALLAHU AKBAR

LA ILAHA ILLALLAH

الآيالة الأالله،

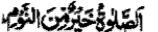
There is no deity but Allah.

In Adhan for Fajr Salah, the following sentence is added after: HAYYA 'ALAL FALAH

ASSALATU KHAYRUM MINAN NAUM

Salah is better than sleep.

ASSALATU KHAYRUM MINAN NAUM



Salah is better than sleep.

#### *Du'a after adhan* On completion of the Adhan, Muslims are recommended to recite ALLAHUMMA RABBA HADHI-HID-DA'WA-TIT-TAMMAH

### ٱلله حَرَيَ بَ خَذِي اللَّعُوَةِ التَّاعَةِ

O Allah! Lord of this complete call and prayer of ours, by the blessing of it. WAS-SALATIL QAAE-MATI MUHAMMADANIL-WASILATA

### وَالصَّلُوتِ الْقَاكِمَةِ اٰتِ عُحَمَلَ الْوَسِيلَةَ

give to Muhammed his eternal rights of intercession,

WAL FADI-LAT WAD-DARAJATAR RAFI-A

وَالْفَضِبُلَةَ وَالدَّدَرَجَةَ الرَّغِيبُعَةَ

distinction and highest class (in paradise).

WAB 'ATH-HU MAQAMAM-MAHMUDA-NI LATHI WA `ADTAK

# وَابْعَتْهُ مَقَامًا خُمْتُوْدَ اللَّذِي وَعَدْتُكُ

and raise him to the promised rank you have promised him.

WAR-ZUQ-NA SHA FA 'ATAHU YAUM-AL-QIYAMAH

تەبوم

and bestow his Intercession on us on the day of judgement.

IN-NAKA LA-TUKHULIFUL-MI`AD

Surely You never go back on your word.

Iqamah (ā

After Adhan when the Muslims are assembled at the place of worship, a second call (Iqamah) is recited by one of the group. This signals the start of the congregational Salah. It is similar to Adhan except that it is recited faster but in a lower tone and these sentences are recited after

HAYYA 'ALAL FALAH: QAD QAMATIS SALAH

قَلْوَامَتِ الْطَ

The prayer has begun

QAD QAMATIS SALAH

The prayer has begun.

#### CHAPTER IV THE CONTENTS OF SALAH

Salah in Islam is a unique institution. It brings man closer to Allah by harmonising his mental attitude with physical posture. In Salah, a Muslim submits himself completely to his Creator.

When you are sure that you have fulfilled all the necessary conditions for Salah, you ready to offer Salah. A detailed account of how to say Salah is given below:

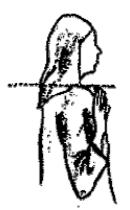
Say to yourself that you intend to offer this Salah(Fajr, Zuhr, 'Asr, Maghrib or 'Isha) Fard or Sunnah. Then raise your hands to your ears (as in figure 15)





NOTE: The hand is in line with ear lobe

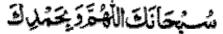




NOTE: Ladies lift their hands up to their shoulders only as shown above. Now placing your right hand on the left, just below, above or on the navel (as shown in figure 18 - and ladies placing their hands on their chest as shown in figure 17b) Recite the following:



SUBHANA-KALLAH-HUMMA WA BI-HAMDAKA



O Allah, Glorified, praise worthy.

WATABARAKAS-MUKA WATA`ALA JADDUKA

and blessed is They Name and exalted Thy Majesty

WA-LA ILAHA GHAIRUK

وَلا إِلْهُ غَيْرُكَ

and there is no deity worthy of worship except Thee.

A`U-THU-BIL-LA-HI MINASHAITANIR RAJEEM

# آعُودُ بِاللّٰهِ مِنَ الشَّيْطَانِ المَحِيمَة

I seek refuge in Allah from the rejected Satan

**BISMILAHIR RAHMANIR RAHIM** 

جالله الترخين الترجيد

In the Name of Allah, the Beneficent, the Merciful.

After this recite the opening Surah, AI-Fatihaha: ALHAMDU LIL-LAHI RAB-BIL `ALAMIN

ٱلْحَمْدُ يَثْهِرَتِ الْعُلَمِينَ نَ

Praise be to Allah, Lord of the worlds.

**AR-RAHMAN-NIR RAHIM** 

the Beneficent, ther Merciful

MALIKI YAW-MID-DIN

فله يَوْمِرالدِّيْن خ

Master of the Day of Judgement

IYYA-KA N`ABUDU WA-IYYAKA NASTA`IN

### إيكاك تغبئه وايتاك نشتعين

Thee alone we worship and to Thee alone we turn for help.

IHDI-NAD-SIRA TAL MUSTAQIM

إفديمًا المُحَرَّظ المُسْتَقِيمَةُ

Guide us in the straight path.

SIRA TAL-LATHINA AN-`AMTA `ALIAHIM

صراط الذان أفكت عليمة

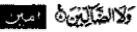
The path of those whom You favoured

GHAIRIL MAGHDUBI `ALAINHIM

غَيرالْمَغْصُوبِ عَلَيْهِم

and who did not deserve Thy anger

WALAD-HALLIN (AMEEN)



or went astray.

Now recite the following or any other passage from the Holy Qur`an: BISMILA-HIR RAHMA-NIR RAHIM

ينمس والله الترخين الترجيب

In the Name of Allah, the Beneficent, ther Merciful

QUL HU-WAL-LAHO AHAD

المنظن هُوَ اللهُ أَحَدُّهُ مُ Say: Allah is one and the only God

ALLA-HUS-SA-MAD

٢- أَنْلَهُ الْعَمْمَةُ أَ

Allah, upon whom all depend

LAM YALID WALAM YULAD

٣- لَغُرِيكِلْهُ فَ كَمْ يُؤَكَّنْ ٥

He begots not, nor is He begotten,

WALAM YAKUL-LAHU KUFU-WAN AHAD

م۔وَ لَمَرِيَكُنَ لَكَ كَفُوُّا أَحَكُ خُ and there is nothing which can be compared to Him Now bow down saying




Allah is the greatest.

Place your hands on your knees and in this inclined position (Ruku` as shown in figure) recite these words thrice

SUBHANA RAB-BI-YAL ATHIM

Glory to my Lord the great.

Postrure for ladies in Ruku` is slighty different to that of a man



SUBHANA RAB-BI-YAL ATHIM

ē

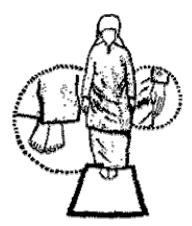
Glory to my Lord the great.

SUBHANA RAB-BI-YAL ATHIM

Glory to my Lord the great.

Then come to the standing position saying:





SAMI `ALLAHU LIMAN HAMIDAH

سَمِعَ اللَّ لِمَنْ حَم بر لاء

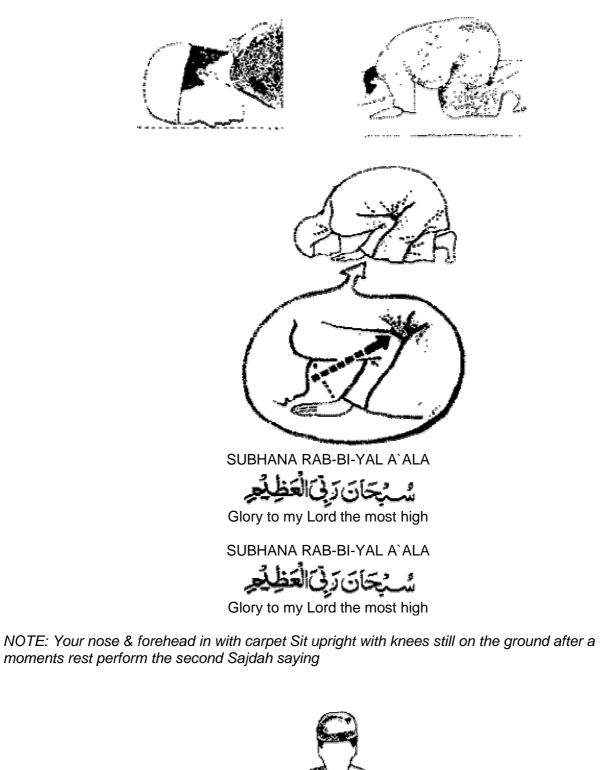
Allah has heard all who praise Him.

RAB-BANA LAKAL HAMD

تمانَّتَا لَلْقَ الْحَسُنُ.

Our Lord: Praise be to Thee

Now saying "Allahu Akbar" prostrate on the ground with your forehead, the knees the nose and palms of both hands touching the ground. In this position ajdah - as in figure below) repeat these words three times at least:







In the second Sajdah as before recite the following words thrice

SUBHANA RAB-BI-YAL A'ALA

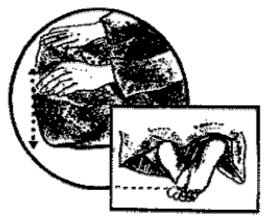
شهر يحان دفي الأعلا.

Glory to my Lord the most high.

This completes one raka'at of Salah. The second raka'at is. said in the same way except that after the second Sajdah you sit back, with the left foot bent towards the right, which should be placed vertical to the mat with the toes touching the mat. The palms should be lifted from the mat and placed on the knees.



In this position (Q'adahas shown in figures silently say these words, Tashahhud)



AT-TAHI-YATU LIL-LAHI WAS-SALAWATU WAT-TAY-YIBATU

التحتاك يللو والصكوث والطيتات

all prayers and worship through words, action and sanctity are for Allah only.

AS-SALAMU `ALAIKA AY-YUHAN-NABIY-YU

الشلام غليك إتفاال

Peace be on you, O Prophet

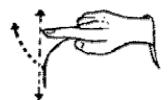
WARAHMATUL-LAHI WABARAKATUH

and Mercy of Allah and His blessings.

AS-SALAMU `ALAINA WA`ALA `IBADIL-LAHIS-SALIHIN

الستكام تكليننا وعطاعتا واللوالضليون

Peace be on us and on those who are righteous servants of Allah.



ASH-HADU AL-LA ILAHA IL-LAL-LAHU

اَشْعَدُ أَنْ كَالْهَ إِلَّا اللهُ

I bear witness to the fact that there is no deity but Allah.

WA-ASH-HADU AN-NA MUHAMMADAN `ABDUHU WARASULUH

### وَٱشْهَدُهُ آنَّ مُحْسَمًهُ اعْبُلُكُا وَرُسُوُلُكُ

I bear witness taht Muhammad is His slave and messenger.

In a three raka`at (i.e. Maghrib) or four raka`at (like Zuhr, `Asr and `Isha) Salah you stand up for the remaining raka`at after Tashahhud. On the other had if it is a two raka`at (Fajr) Salah, keep sitting and after this recite Darud (blessing for the Prophet) in these words AL-LAHUM-MA SAL-LI`ALA MUHAMMAD-IN WA `ALA ALI MUHAMMADIN

اللهم وصل على محممة باذعلى أل محمد

O Allah, exalt Muhammad and the followers of Muhammad AL-LAHUM-MA SALAITA `ALA IBRAHIMA WA`ALA ALI IBRAHIMA

# كماصليت عظ إبراه يتحويك ال إبراه فيمر

As Though did exalt Ibrahim and his followers.

IN-NAKA HAMIDUM MAJEED

Thou art the praised, the Glorious.

AL-LAHUM-MA BARIK MUHAMMAD-IN

O Allah, exalt Muhammad

WA 'ALA ALI MUHAMMADIN

and his followers

KAMABARAKTA 'ALA IBRAHIMA WA 'ALA ALI IBRAHIMA

As thou has blest Ibrahim and his followers.

IN-NAKA HAMIDUM-MAJEED

**ئَكَحَمْنُ** 

Thou art the Praised, the Glorious.

Then say silently

RAB-BIJ-'ALNI MUQIMAS-SALATI WAMIN DHUR-RIY-YATI

مَبِّ اجْعَلْنِي مُغِبْبُمُ الصَّلْوَةِ وَمِنْ فُرَيَّتَيْنِ

O Lord! Make me and my children steadfast in Prayer;

RAB-BANA WATAQAB-BAL DU'A' RAB-BIGH FIRLI

؇<u>ؘ</u>ؠۘۜڹؘۮؘۅؘؾؘڡؘؘؾۜڶٛۮؙۘۘۼٳۦؘ<sup>ؚ</sup>ۯڗؚؚۥڶؙۼٛ

Lord! Accept the prayer. Our Lord forgive me.

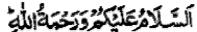
WA LIWALIDAY-YA WALIL-MU'MININA YAUMA YAQUM-UL HISAB

دَلِوَالِــذَيَّ وَالْبُمُؤْمِـِينِيْ يَوْمَ يَقُوُمُ أَلْج

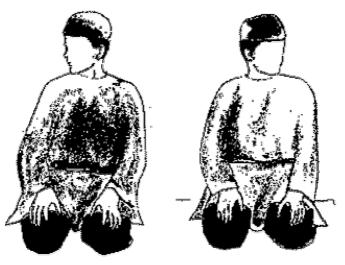
and my parents and believers on the Day of Judgement.

Now turn your face to the right (as in figure below) saying

AS-SALAMU 'ALAIKUM WA-RAHMATUL-LAH



Peace be on you and Allah's blessings.



Then turn your face to the left (as in figure above) and repeat the above words (aloud).

This completes your two raka'at Salah. The four raka'at of Zuhr, 'Asr and 'Isha are said in an identical manner with the only difference that in the first two Raka'at of Zuhr and 'Asr, Al-Fatihah is said silently while in 'Isha prayer it is recited aloud.

If you are performing a three raka'at (like Maghrib) or four raka'at (like Zuhr, 'Asr and 'Isha) Salah stand up after Tashahhud saying ALLAHU AKBAR and recite AI-Fatihah. You must remember that AI-Fatihah is always recited silently in the third and fourth raka'at of every Salah. When you are offering Fard Salah do not recite any additional passage from the Holy Qur'an after AI-Fatihah in the last two raka'at. After the second Sajdah in the fourth raka'at say the Tashahhud, Darud and end with "AS-SALAMU 'ALAIKUM WA-RAHMATUL-LAH" to each side (first right, then left as shown in the above pictures). This marks the end of Salah.

### CHAPTER V SUNNAH AND NAFILAH OR ADDITIONAL PRAYER

As you can see in the chart below, each Salah is composed of (a) Fard, the prescribed prayers, (b) Sunnah and (c) Nafilah or additional prayers. The Holy Prophet (peace be upon him) said these additional prayers before or after the prescribed (Fard) prayers. These are therefore recommended. The sequence of these additional prayers in each Salah is given below:

Name of Salah	Number of Sunnah before Fard	Number of Fard	Number of Sunnah after Fard	Number of Nafilah
Fajr	2	2	-	-
Zuhr	4	4	2	2
`Asr	4	4	-	-
Maghrib	-	3	2	2
`lsha	4	4	2	2+3+2

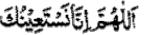
#### Salat-ul-witr

The three raka'at prayers said after the Fard and Sunnah of the 'Isha is called Salat-ul-Witr. It is strongly recommended in the practice of the Holy Prophet (peace be upon him) and is Wajib (necessary) according to one section of Muslims. Others regard it a mere Sunnah Salah.

The first two raka'at of this Salat-ul-Witr are said like the first two raka'at of the Maghrib prayers. In the third raka'at after Al-Fatihah, recite some additional Surah or verses of the Quraan.

Then, saying ALLAHU AKBAR raise your hands above your shoulders, fold your hands, and recite the following or any other similar Du'a silently. This is called Dua-al-Qunut or the prayer of submission:

#### ALLAHUM-MA IN-NA NASTA'INUKA



O Allah, we seek Thy help,

WANASTAGHFIRUKA

### **وَنَسْتَغُفِرُكَ**

and ask Thy forgiveness,

WANU'MINU BIKA WANATAWAK-KALU 'ALAIKA

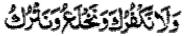
and believe in Thee and trust in Thee,

WANUTHNI 'ALAIKAL-KHAIRA WA NASHKURUKA

### ونكثي عليك الخيرة تشكرك

and we praise Thee in the best manner and we thank Thee,

WALANAKFURUKA WANAKHLA'U WANATRUKU



and we are not unqrateful and we cast off and forsake him

MAY-YAF JURUK ALLAHUM-MA IY-YAKA N'ABUDU

متن يَفْجُرُكَ الْمُخَرَاتِ الْمُحَرَاتِ الْمُعَالِيَ الْعَبْدُلْ عَبْدُكُ also disobeys Thee. O Allah, Thee alone do we worship,

WALAKA NUSAI -LI WA-NASJUDU WA-ILAIKA NAS'A

الى وَنسِجُدُ وَإِلْيُلْتَ نَسْعَىٰ

and to Thee we pray, and beforo Thee do we prostrate, to Thee do we turn to

WANAHFIDU WANARJU RAHMATAKA WANAKHSHA ADHABAKA

كَ وَخَشَهُ عَذَا

in haste, and hope for Thy mercy, and we fear Thy punishment.

IN-NA 'ADHABAKA BIL KUF-FARI MULHIQ

# إِنَّ عَذَابَكَ بِإِلْكُفَارِ مُلْحِقٌ

Thy punishment surely overtakes the unbelievers.

After this saying ALLAHU AKBAR bow down in Ruku' and then complete the rest of the prayers like the Maghrib prayers.

The table below gives details of raka'at in each Salah

Name of Salah	Period	Number of Fard Raka`at	1st two Raka'at, aloud or silent	Before Fard	After Fard
				Sunnah or Nafilah	
Fajr	Between Dawn until Sunrise	2	Aloud	2	None
Zuhr	Between just past noon and mid-afternoon	4	Silent	4	2+2
`Asr	Between mid afternoon until before sunset	4	Silent	4	None
Maghrib	Between just after sunset until dark	3	Aloud	None	2+2
`Isha	Between dark and shortly before dawn	4	Aloud	4	2+2+3+2

### CHAPTER VI SALAH ON SPECIFIC OCCASIONS

#### Jumu'ah (or friday) prayer

Beside the daily Salah, the Friday prayer is also obligatory upon Muslim men. For Muslim women it is not obligatory, but is desirable if they are able to do so without upsetting their household work. The Friday Salah is offered in congregation on Friday at Zuhr time. First the Imam delivers a sermon (Khutabh). Then he leads the congregation in a two raka'at Salah. After this two or more raka'at of Sunnah or Nafilah prayers are offered individually.

#### Tarawih (or ramadan) prayer

These prayers are offered during the month of Ramadan after 'Isha Salah. These consist of eight, twelve or twenty raka'at, and are offered two by two with a short rest between every four raka'at. They may be said alone but 4 collective prayers are recommended. These are additional 4 Sunnah prayers.

#### The `id prayers (salatul-`ldayu)

There are two 'Id or occasions of great festivity for the Muslims. The first is called Idul-Fitr or the festival of fastbreaking. It is celebrated on the first day of the tenth Islamic month (Shawwal) following Ramadan, the month of fasting. It marks great thanks-giving for the Muslims all over the world.

The second 'Id is the `Idul-Adha or the festival of great sacrifice, which is observed on the tenth of Dhul-Hijjah, the last Islamic month. The animals are sacrificed to celebrate the great sacrifice of the Prophet Ibrahim (peace be upon him)

On both these `Ids, Id prayers are offered in congregation any time after sunrise and before noon. There is no Adhan (call for prayer) or Iqamah (second call before congregation). The Id prayer consists of two raka'at (offered just as the two raka'at of Jumu'ah prayer are said) with six to sixteen additional 'Takbirs' (ALLAHU AKBAR). You say three or more Takbirs in the first raka'at after 'Thana' and three or more 'Takbirs' in the second raka'at before you bow down for Ruku'.

A sermon (Khutbah) is delivered by the Imam (leader of the prayer) after the two raka'at Id prayer unlike the Jumuiah prayer when it precedes the prayer.

The presence of all Muslims, women and children included, is strongly recommended.

#### **Funeral prayers**

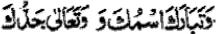
It is a prayer to Allah for a deceased Muslim, and is a common obligation on all Muslims of the locality. The funeral Salah is offered in congregation but unlike other formal prayers, it has neither any Ruku' (bowing) nor any Sajdah (prostration). Here it is the complete sequence of he funeral prayer.

Saying Takbir (Allahu Akbar) with the rest of the congregation raise your hands to your ears, then bring them down on, above or below the navel as in formal, prayers with the right hand on the left. Then recite the following praise or Thana silently:

SUBHANAKAL-LA HUM-MA WABIH-AMDIKA

Glory to Allah, and praise be to you

WATABARA-KASMUKA WATA'ALA JADDUKA



and blessed is your name and Exalted is your Majesty

#### WAJJAL-LA THANA'OKA WALA ILAHA GHAIRUK

### وجن مُناء ف وكاله غير ف.

and Glorious is your praise and there is none worthy of worship besides you. After Thana again raise hands to your ears saying Allahu Akbar. Now silently recite the Darud

ALLAHUM-MA SALLE 'ALA MUHAMMADIW

O Allah, exalt Muhammad

WA 'ALA ALI MUHAMMADIN



and the followers of Muhammad

KAMA SALLAITA 'ALA IBRAHIMA

ج کہ رغا

as Thou has exalted Ibrahtim

WA 'ALA ALI IBRAHIMA

and the followers of Ibrahim

IN-NAKA HAMIDUM MAJEED

Thou surely art praised Magnified.

ALLAHUM-MA Bi4RIK 'ALA MUHAMMADIW




O Allah. bless Muhammad

WA ALA ALI MUHAMMADIN

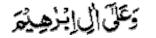
and the followers of Muhammad

KAMA BARAKTA 'ALA IBRAHIMA



as Thou has blessed Ibrahrim

WA 'ALA ALI IBRAHIMA



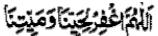
and the followers of Ibrahim

**IN-NAKA HAMIDUM-MAJEED** 

Surely Thou art the praised and Magnified.

Now in case the deceased Muslim is an adult, recite this Dua

ALLAHUM-MAGHFIRLI-HAYYINA WAMAYYITINA




O Allah pardon our living and our dead

WASHAHIDINA WAGHA'IBINA

the present and the absent.

WASAGHIRINA WAKABIRINA



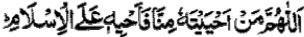
our young and the old,

WADHAKARINA WAUNTHANA



and the males and females.

ALLAHUM-MA MAN-AHYAYTAHU MIN-NA FA-AHYIHI 'ALAL ISLAM



O Allah, be to whom You accord life among us cause him to live in the observance of Islam.

WAMAN TAWAF-FAITAHU MIN-NA FATAWAF-FAHU 'ALAL-IMAN

## لَكَمَنُ تَوَفَّيْتَهُ مِنَّافَتُوَفَّهُ عَلَمَ الْإِيْمَانِ

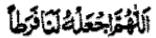
and be to whom You give death, cause him to die in the state of Iman (faith).

If the deceased is an adult woman substitute the last two lines with the following

ALLAHUM-MA MAN AHYAITAHA MIN-NA FA AHYIHA 'ALAL ISLAM O Allah, she to whom You accord life among us, cause her to live in the observation of Islam,

WAMANTAWAF-FAITAHA MIN-NA FATAWAF-FA HA 'ALAL IMAN and she to whom you give death, cause her to die in the state of Aman (faith).

If the deceased is a minor and a boy then recite this Du'a ALLAHUM-MA J'ALHU LANA FARATAW



O Allah, Make him our fore-runner,

WAJ`JALHULANA ARJAW-WADHUKHRAW

# وَاجْعَلْهُ لَنَا آجُرًا وَذُبْحُرًا

and make him for us a reward and a treasuer,

WAJ`ALHULANA SHAFI`AW MUSHF-FAA

# وَّاجُعَلْهُ لَمَنَاشَافِعًاوَّمُشَفَّعًا.

andmake him for us a pleader, and accept his pleading.

If the deceased is a minor and a girl, then recite this Du`a

ALLAHUM-MA-J`ALHALANA FARTAW

O Allah, make her our fore-runner,

WAJ`JALHALANA AJRAW WADHUKHRAW

والمتولقان أأجسرا وم

and make for us reward and a treasure

WAJ`JALHALANA SHAFI'ATAW WA-MUSHAF-FA'AH

واجتعا مكالمناشا فعكة وكمن

and make her for us a pleader, and except her pleading.

After this the Imam gain says aloud "Allahu Akbar

x11ai1 .

The congregation repeats these words silently. Then the Imama and the Muslims turn their faces first to the right and then to the left side saying As-salamu-Alaikum Wa-Rahmatullah on either side

مردر

Personal prayer (du`a) after salah:



When you have completed your Fard or Sunnah prayers, you may pray to Allah in your own words offering him praise, thanksgiving or asking him for forgiveness for yourself or other Muslims or your

own dear and near ones. For this Du`a keep sitting after the obligatory prayers, hold up your hands near each other with the palms up and fingers slightly bent (as shown in figure 32). In this position you may offer anyone of these or other personal prayers:

ALLAHUM-MA ANTAS-SALAM WA-MINKAS-SALAM

### اللهخرانت السكلافرومنك الشلام

O Allah, You are the Author of peace and from You comes peace. TABARAKTA YA-DHALJALALI WAL-IKRAM

الت تاذا فحك ل والإكرام.

Blessed are you, O Lord of Majesty and Honour.

ALLAHUM-MA-GHFIRLI WALIWALDAYYA WALI USTADHI

ٱللَّهُ مَّرًا غُفِرُ لِي وَلِوَالِدَيَّ وَلِاسُسْتَاذِي ﴿

O Allah, forgive me and my parents and my teachers,

WALIJAMI'LMU'MININA WAL MUMINATI WAL MUSLIMINA WAL MUSLIMAT

### وَلِجَرِينِهِ الْمُؤْمِنِينَ وَ الْمُؤْمِنَاتِ وَالْمُسْلِمِينَ وَالْمُسْلِمَاتِ.

and all the believing men and women and obedient men and women with your mercy.

BIRAHMATIKA YA-ARHAMAR-RAHIMIN

O Most Merciful of (all) those who show mercy.